General aspects of geothermal energy

Presented by Dr. Ólafur G. Flóvenz, general director of ISOR – Iceland GeoSurvey

for the World Bank at Renewable energy training program, July 2012.

Module 3 - geothermal energy





History, objective and structure



History of Iceland GeoSurvey

- Established in 1945 as a part of the State Electrical Authority
- A division in the National Energy Authority (Orkustofnun) 1967-2003.
- Independent company from 2003.

SOR

 It is based on six decades of continuous experience in the field of geothermal and hydropower research and development.

Iceland GeoSurvey

- Owned by the Icelandic government.
- Provides specialist services to the geothermal industry based on long experience and active scientific research.
- Operates on the free market on competitive basis like any other company.
- None-profit organization: Profit goes exclusively into scientific research and to strengthen Iceland GeoSurvey .



Fields of expertise

- Geothermal research, services and capacity building
- Environmental Studies
- Geological mapping
- Groundwater Studies
- Engineering Geology
- Marine Geophysics

SOR

78 employees 1. January 2012

o Geologists	27
 Geophysicists & physicists 	21
Geochemists & chemists	7
Civil engineers & engineers	9
Other academic persons	8
Other education	6
and the second second	78

ISOR

ISOR covers all aspects of geothermal research and services

- Exploration, resource assessment, environmental assessment and prefeasibility study.
- Siting of boreholes, well design, well logging, drilling supervision.
- Well testing, reservoir modeling and management, feasibility studies, fluid chemistry.
- Monitoring of reservoirs and production and environmental changes. Utilization technology.
- Geothermal training and capacity building.



Activities abroad: Countries where ISOR has participated in geothermal projects

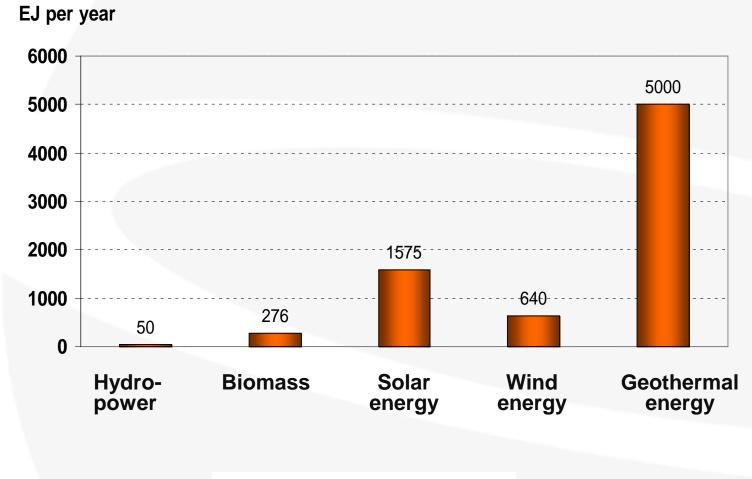


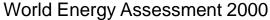
The heat in the Earth's crust

- Has be estimated to be of the order of 5.4 billion EJ
- If we could harness only 0,1% of this energy it would satisfy the present consumption for 10.000 year.
- The heat energy in the crust is huge but there are serious difficulties to harness it.



Worldwide technical potential of renewable energy sources (EJ per year)





ÍSOR

Geothermal - hydrothermal

- Confusing use of concepts.
- Geothermal refers to heat in the subsurface.
- Hydrothermal refers to geothermal systems driven by natural flow of hot water.
- Geothermal system: A large volume of rock containing all parts of the system, including up and down flow part.
- Geothermal field: A specific place with known hydrothermal activity



Geothermal system are mainly found:

- On plate boundaries, because of high temperature caused by volcanism and because of fractures that supply water down to the hot rock.
- In thick sedimentary basin in the Continents, where high permeability and rather high heat flow through the lithosphere co-exist.

Examples: France, China, Central Europe North of the Alps.



Nature, classification and use of geothermal energy

Dallol Geothermal Field, Ethiopia

Photo: Hjalti Franzson, ,ISOR ©

Basic concepts - classification

Classification of geothermal fields:

- Conventional geothermal system (CGS)
- Unconventional geothermal system (UGS)
 - EGS: Enhanced (Engineered) Geothermal Systems
 - HDR: Hot Dry Rock
 - SGS: Supercritical Geothermal Systems

Classification according to temperature:

- High temperature fields
- Medium temperature fields
- Low temperature fields



www.isor.is

Geothermal Energy is either used directly or to produce electricity



<image>

Electricity is produced from high and medium temperature geothermal systems.

ÍSOR

Direct use includes space heating, green houses, bathing and swimming, drying, fish farming, heat pumps etc.

www.isor.is

Classification according to reservoir temperature



www.isor.is

ICELAND GEOSURVEY

Low temperature fields

Temperature <100°C at 1 km. Not suitable for electricity production. Usually not connected to volcanic activity

The heat is derived from high heat flux from depths.

Heat extraction by convection in vertical fractures or circulation through sediments.

If the water contains small quantities of dissolved chemicals it is well suited for direct use without heat exchangers.





www.isor.is

A hot spring in a low temperature filed in Iceland. Photo Lúðvík Georgsson, OS

Low temperature fields

Mainly used for house heating, green houses, bathing and washing and fish farming.

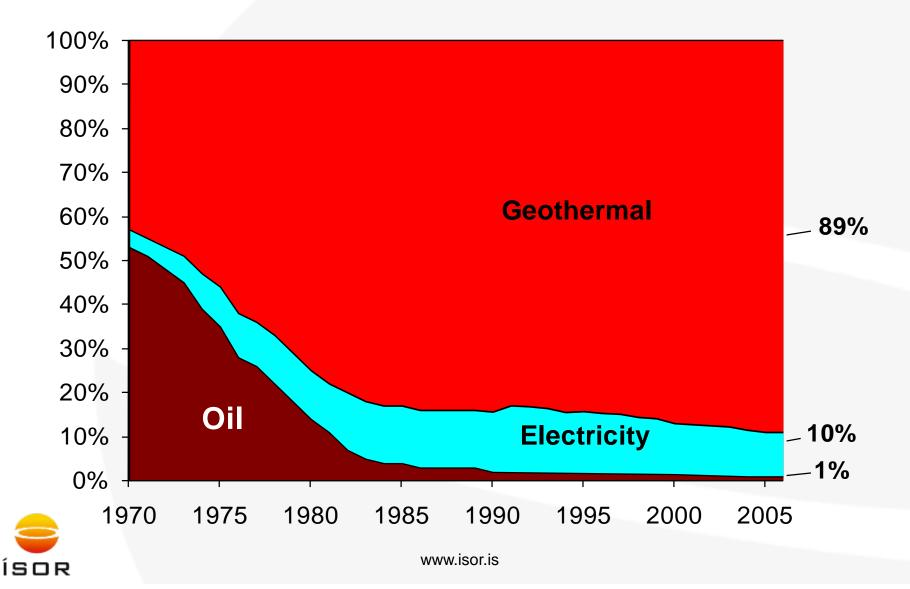
Could contribute much more to the energy budget in the world:

 Almost half of the energy consumption in Europe is for heating purposes, only 11,9% was covered by renewables in 2008.

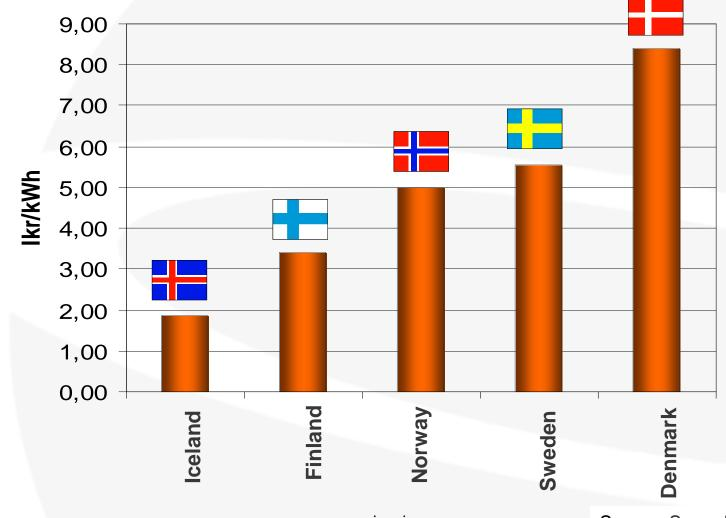




Energy sources used for space heating in Iceland



Cost of house heating in the Nordic countries, consumer price including taxes.





www.isor.is

Source: Samorka, Iceland

From fossil fuel to geothermal: The environmental benefit



Before geothermal space heating: Reykjavik in 1933 covered with smoke from coal heatings, With geothermal space heating: Reykjavik in 2008, almost same view but without visible air pollution



www.isor.is

Medium temperature fields

Reservoir temperature 100-200°C. Suitable for electricity production with binary plants and heating.

Outside volcanic areas, often in thick sediments or as off-flow from high temperature fields and the heat comes from high background heat flow.

Heat extraction from sedimentary layers or by convection in vertical fractures or.

The water usually contains dissolved chemicals, so heat exchangers are necessary.

ÍSOR



Unterhacking, Germany is a medium temperature field. (From the website of GtV

www.isor.is

High temperature fields

Reservoir temperature 200 – 350°C. Related to volcanism and plate boundaries.

The heat source is cooling magmatic intrusions relatively shallow in the crust.

Suitible for electricity production with conventional turbines.

Photo: Reykjanes high temperature field, SW-Iceland. Ólafur G. Flóvenz, ÍSOR ©

ICELAND GEOSURVEY

Conceptual model of a high temperature

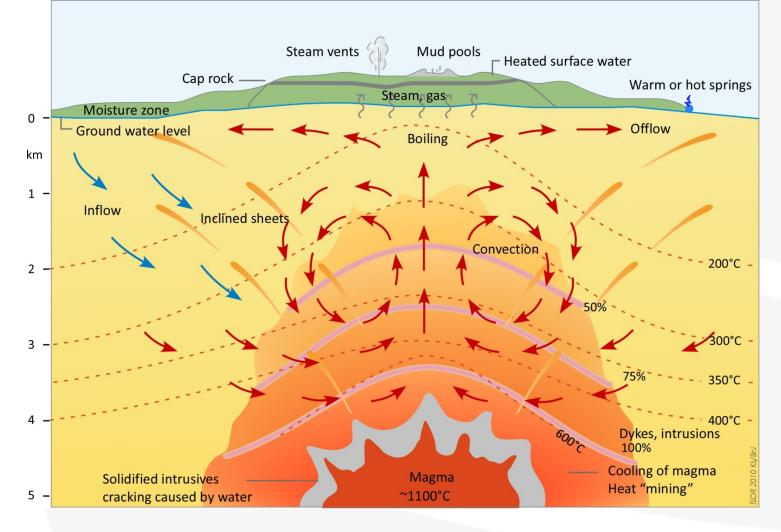




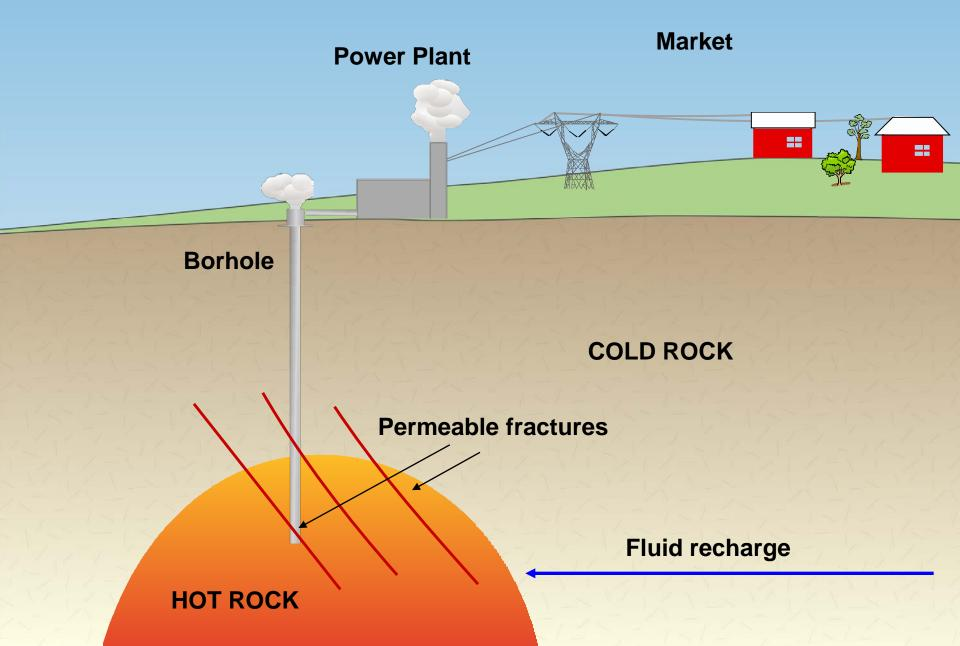
Figure: Kristján Sæmundsson, ÍSOR © www.isor.is

Conventional and unconventional geothermal systems



ICELAND GEOSURVEY

Conventional geothermal system



Conventional geothermal systems

- Geothermal systems where energy can be produced from boreholes either from selfdischarging boreholes or by pumping.
- They can be high, medium or low temperature systems.

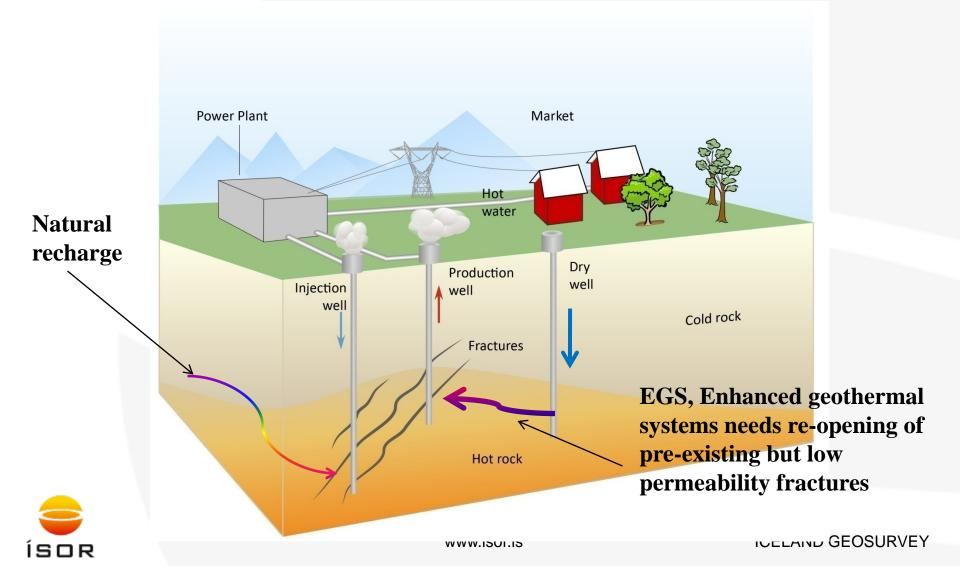


Krafla, Iceland




www.isor.is

Conventional geothermal systems form where hot rock is naturally permeable or fractured



Unconventional geothermal fields are of two main types:

Enhanced Geothermal Systems (EGS)





The Soultz-sous-Forêts EGS project in France

Supercritical Geothermal Systems (SGS)



Krafla Iceland. Drilling into magma

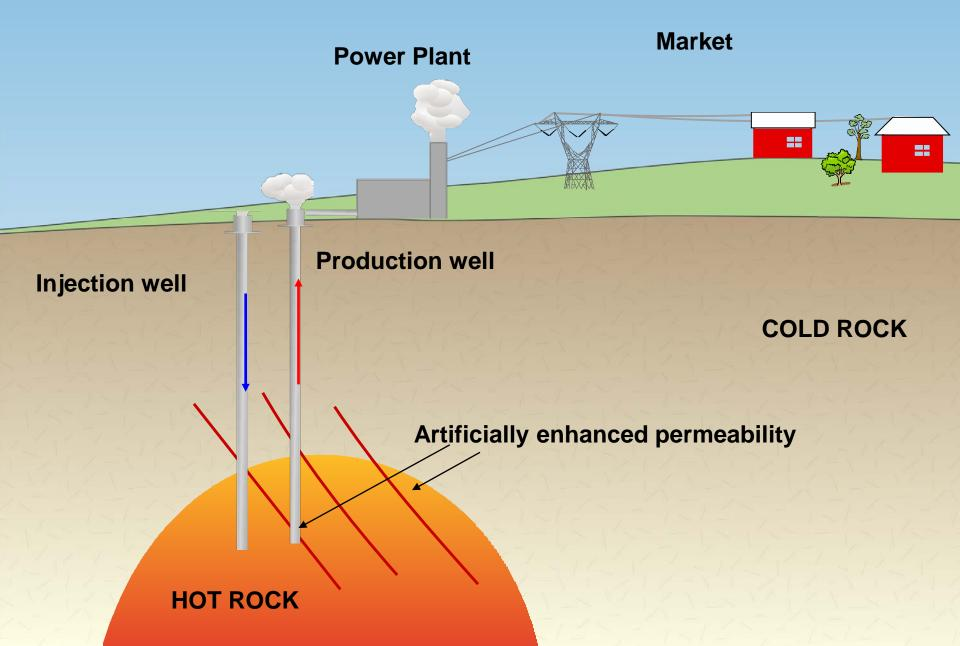
Photo: Elfar J. Eiríksson, ÍSOR ©

www.isor.is

ICELAND GEOSURVEY Ólafur G. Flóvenz, ÍSOR ©

Photo: Homepage of the Soultz project ©


Enhanced geothermal system (EGS)



Enhanced geothermal systems (EGS)

www.isor.is

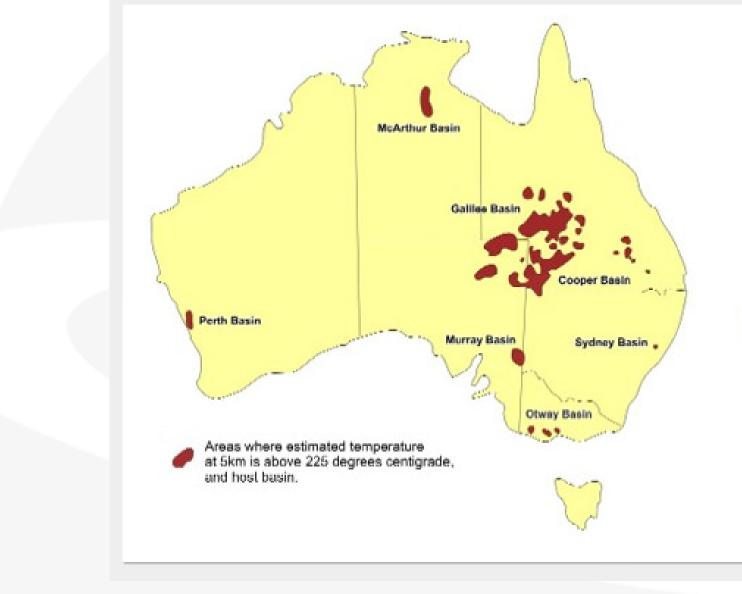
- Geothermal systems where special measures have to be taken to increase or maintain sustainable production
- Expand existing fractures or create new to increase the contact area between the fluid and the hot subsurface rock
- Artificial water injection needed



Gross Schönebeck, near Berlin in Germany



The Australian Geothermal project





www.isor.is

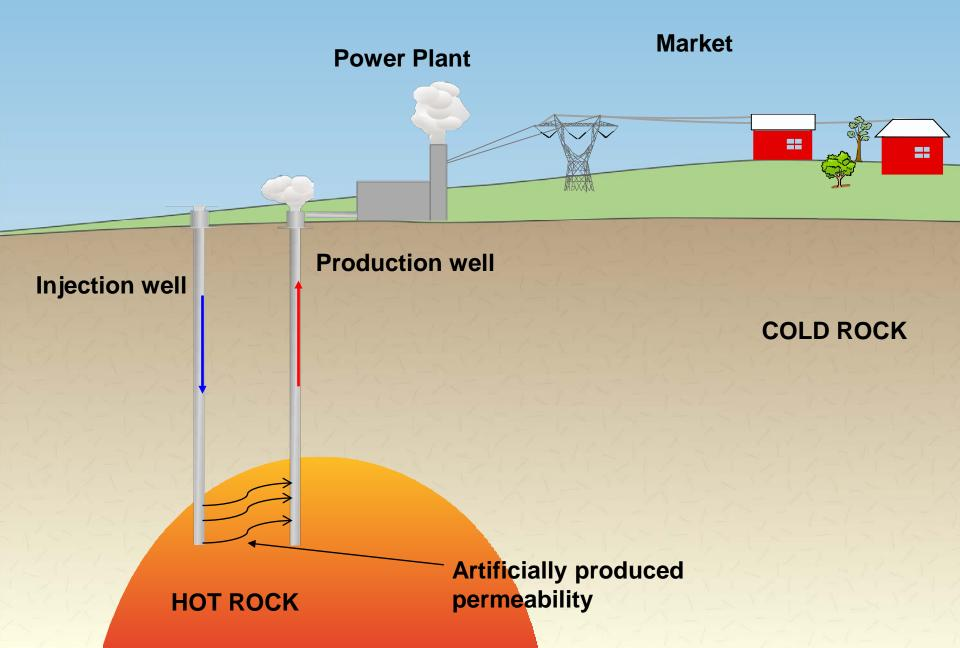
The resource in Cooper Basin, Australia

- •The resource is a considerable reserve of energy stored in deep granitic layers below a thermally insulating cap-rock of re-crystallized sandstone
- •It is over-pressured
- •The water is heated as a result of the radioactive decay of the granitic basement

•Temperature up to 230-270°C has been found through drilling



Hot Dry Rock systems (HDR)



EGS/HDR summary

- EGS has been under development for 35 years.
- Strong interest in 1973-1986 but then a pause.
- Renewed interest after 2000.
- High potential if technical problems are solved.
- No brake-through yet.
- Many research questions remains to be answered.
- Only a few very small demonstration plant operating.
- Problems with induced seismicity.
- Energy prices far from being competitive for triplets in medium temperature areas of Europe.



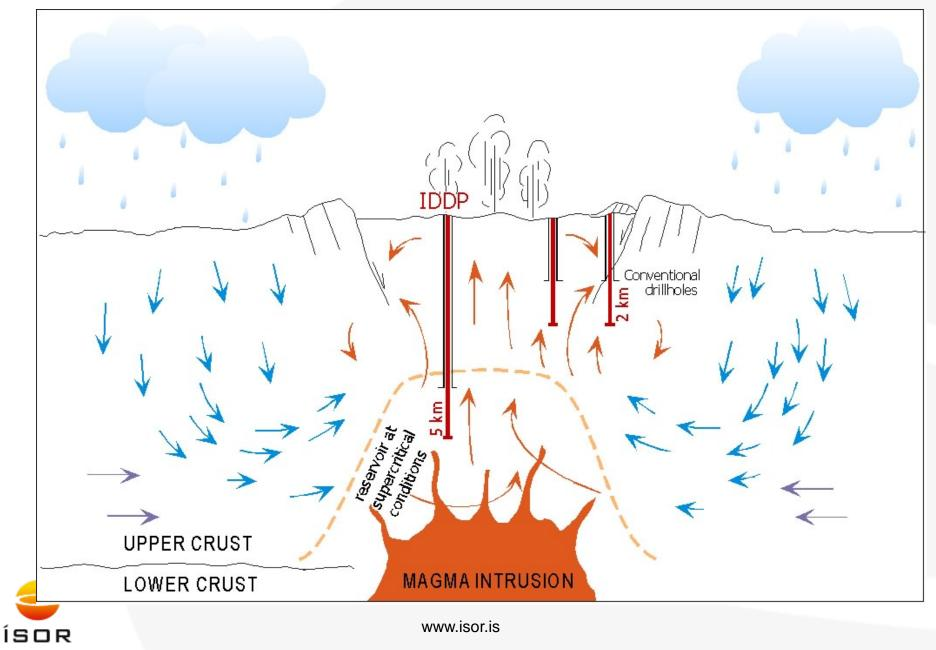
Supercritical geothermal systems (SGS)

- Systems where water in supercritical state can be found
- Supercritical fluid can give up to 10 times as much energy per well as conventional steam well
- Expected to be found at greater depths below conventional high temperarture fields
- Their existence is not proven but likely





Simplified model of a high-temperature geothermal system



Superheated steam – hottest in the world





Superheated steam – hottest in the world

IDDP-1 : World hottest geothermal well and one of the most powerful Superheated steam 450°C

410°C at 40 bar superheated transparent steam

IDDP-1 : superheated well capable of producing 30-40 MWe



www.isor.is

Slide from G.Ó. Friðleifsson, HS-Orka

Production of electricity from geothermal: Basic concepts



(SOR

www.isor.is

Different types of geothermal wells

- 1. Single phase wells:
 - □ Hot water (only liquid)
 - Dry steam
- 2. Two-phase wells:
 - □ Liquid phase inflow, boiling starts in well
 - □ Two-phase inflow, boiling starts in reservoir

Difficult to measure two-phase flow accurately



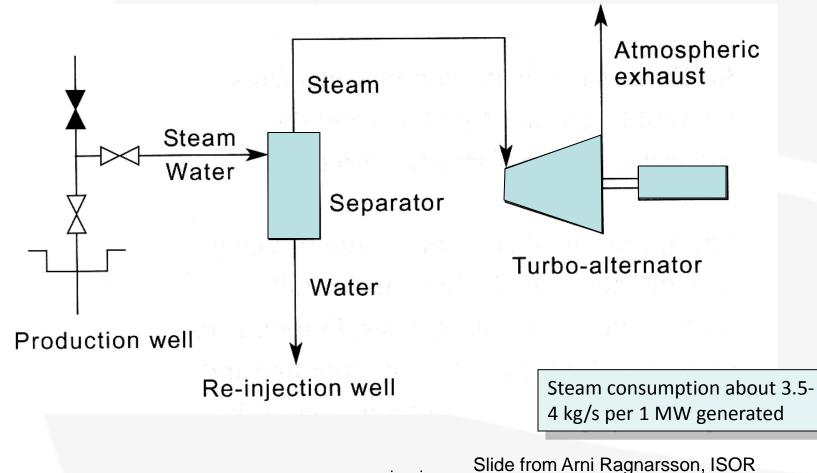
Geothermal electricity: The three basic turbo generating systems

- Flashed steam back pressure system; resource temperature range from about 320°C to some 200°C
- Flashed steam/dry steam condensing system; resource temperature range from about 320°C to some 230°C
- Binary or twin-fluid system (based upon the Organic Rankine or the Kalina cycle); resource temperature range between 100°C to about 200°C



Electricity generation – back pressure

Atmospheric exhaust cycle (back pressure turbine)

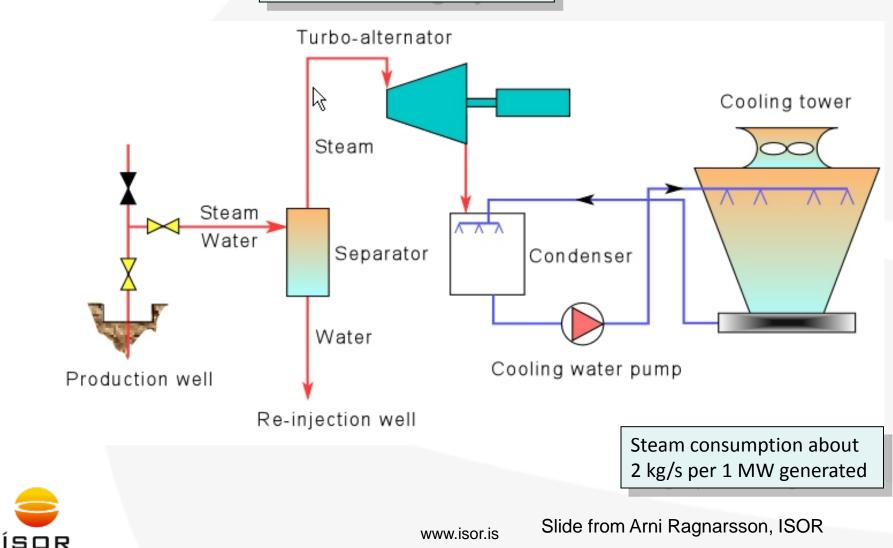


www.isor.is

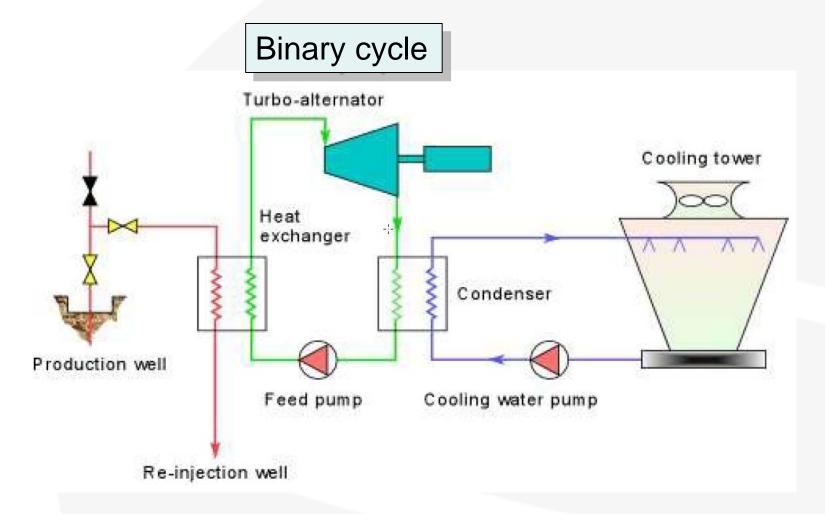
ÍSOR

Electricity generation – condensing

Condensing cycle



Electricity generation – binary cycle





www.isor.is

Steam fraction for electricity production

X = steam fraction at wellhead (at inlet pressure) H_t = well inflow enthalpy (kJ/kg) H_s = steam enthalpy at wellhead (kJ/kg) H_w = water enthalphy at wellhead (kJ/kg)

$$X = (H_t - H_w)/(H_s - H_w)$$



Steam fraction - example

Calculate the steam ratio at wellhead if the wellhead pressure is 7 bar (165°C) and the temperature of the inflow water is 270°C.

In steam tables we find the following:

$$H_t = 1185 \text{ kJ/kg}$$

 $H_s = 2764 \text{ kJ/kg}$
 $H_w = 693 \text{ kJ/kg}$

Thus X = (1185 - 693)/(2764 - 693) = 0.238 (23.8%)

Hence, if we use 270°C hot water and let it boil at 7 bars we will get 23.8% of steam for the generation turbines and 76.2% of 165°C hot waste water.



Electricity from geothermal

- About 2 kg/s of high pressure steam yield 1 MW of electrical power in a condensing turbine.
- □ Example: To produce 100 MW of electricity from 270°C hot water 200 kg/s of steam are required. The steam is only 23.8% of the total mass flow and we need 200/0.238 = 840 kg/stotal mass flow (water + steam). Thus we will have 640 kg/s of 165°C "waste" water. The "waste" water can in principle be used for (a) electricity production in a binary tubine, (b) direct use (heating, etc.) or (d) reinjection.



The end